

PRESENTATION OF THE INVESTMENT & INDUSTRIAL POTENTIAL OF THE KALININGRAD REGION

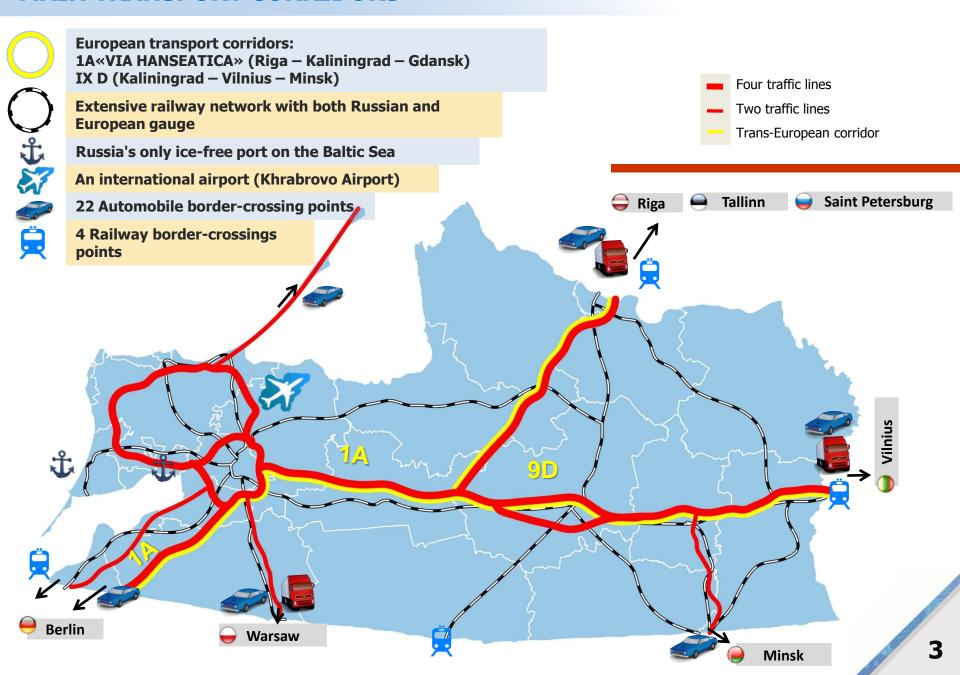
0-0-16 0000 0-0110

GENERAL INFORMATION ABOUT REGION



0-0 10 0000 0-0110

MAIN TRANSPORT CORRIDORS



SPECIAL ECONOMIC ZONE: SUCCESS STORY

SEZ Residents and companies (selected):

Tax preferences for SEZ-resident corporations



























General taxation

SEZ taxation



INCOME TAX

20%

0% - during the first 6 years and 1/2 of the effective rate in the 7th through 12th vears



PROPERTY TAX

THE AMOUNT OF

2,2%

Over 100 SEZ-resident companies on 31.12.2014

90 300 million rubles



ACTUALLY INVESTED CUMULATIVE TOTAL

ANNOUNCED

INVESTMENTS

98 100 million rubles



ACTUALLY INVESTED IN 2014

6 500 million rubles



Federal Law No. 16-FZ "On the SEZ in the Kaliningrad Region": till 2031

EXEMPTIONS FOR INVESTORS (RESOLUTIONS)



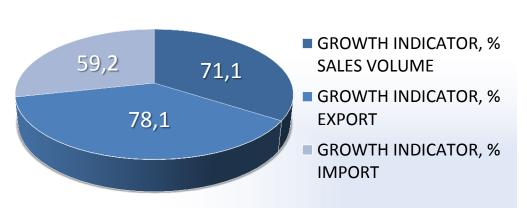
Russian Federation Government Resolution of 29.11.2014 № 1275 Provides the procedure of other inter-budget transfers from the federal budget to the Kaliningrad region budget to ensure the creation and maintenance of workplaces and to improve economic and social conditions of living in the Kaliningrad region through the support of the Kaliningrad region Special Economic Zone residents



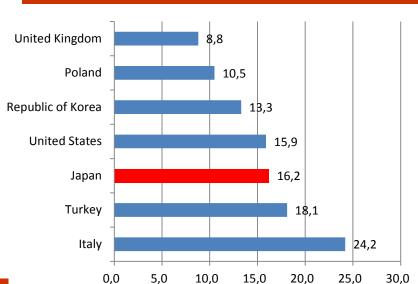
Russian Federation Government Resolution of 28.04.2015 № 423 Provides the regulations of other inter-budget transfers from the federal budget to the Kaliningrad region budget for partial compensation to Russian legal entities the transportation costs. Compensations covers transport of finished goods produced in the Kaliningrad region from the territory of the Kaliningrad region to the territory of the Russian Federation by public rail transport; as well as transportation of raw materials, building materials and components for the production of goods in the territory of the Kaliningrad region from the territory of the Russian Federation

MAIN INDICATORS OF RUSSIA-JAPAN ECONOMIC RELATIONS

RUSSIA'S AND JAPAN'S **GROWTH INDICATORS** (2014-2015), %



VOLUME OF SALES, bln. rubles



MAIN RUSSIAN EXPORT ARTICLES 2014 (OVER 98% **OF ALL SUPPLIES)**



crude oil



liquid gas



oil products



lumber



ferrous-based alloys



salmon



untreated aluminum



hard coal



platinum

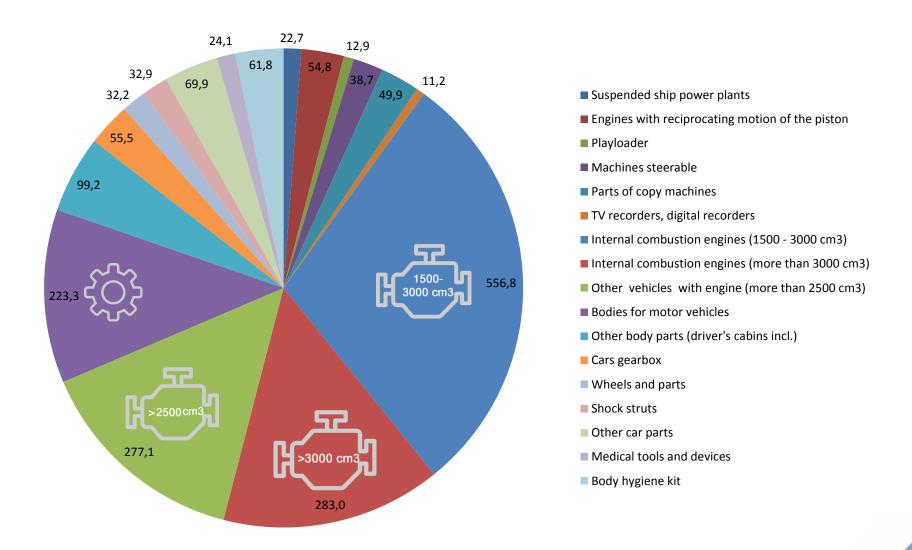


palladium

Japan import trade to Russia amounted to \$ 10.8 billion or 3.8% of total import in 2014.

The supply of mineral fuel was about 86% in the commodity pattern of Russian export to Japan in 2013.

IMPORT FROM JAPAN INTO RUSSIA (2015 FIRST HALF) (bln. USD)



0-0-16 0000 0-0110

AUTOMOBILE MANUFACTURE

AUTO CLUSTER DEVELOPMENT ON THE BASIS OF JOINT VENTURES

Creation of automotive industries cluster on the basis of GC "AVTOTOR" with a general output of 250 thousand cars per year



VEHICLES & COMPONENTS

Currently AVTOTOR manufactures vehicles using autopackages from SKD1 to CKD levels which based on a complex of modern, high-tech production and testing equipment



POTENTIAL PRODUCTION OF AUTOMOTIVE SPARE PARTS

Seats
Exhaust systems
Chassis components
Driveshafts
Light alloy profiles
Plastic injection molding
Wire harnesses
Electronic control units

Interior upholstery
Noise- / vibration isolation
Rugs
Mechanical assembly
production
Heat exchangers
Fittings
Press production


SHIPBUILDING & SHIPREPAIRING

Shipbuilding and ship repairing industry in the Kaliningrad region is represented by 12 enterprises, where about 6,000 people are employed.

The production capacity of the "Yantar" shipyard allows to build ships and boats with the launching weight up to 12 000 tons. The plant has two shipbuilding complexes.

PROSPECTIVE LINES OF DEVELOPMENT

- ✓ Shipbuilding with the displacement up to 20 thousand tons.
- √ Floating platform and dock construction, tugboat building.
- √ Ship parts and components production
- √ Ship repair.

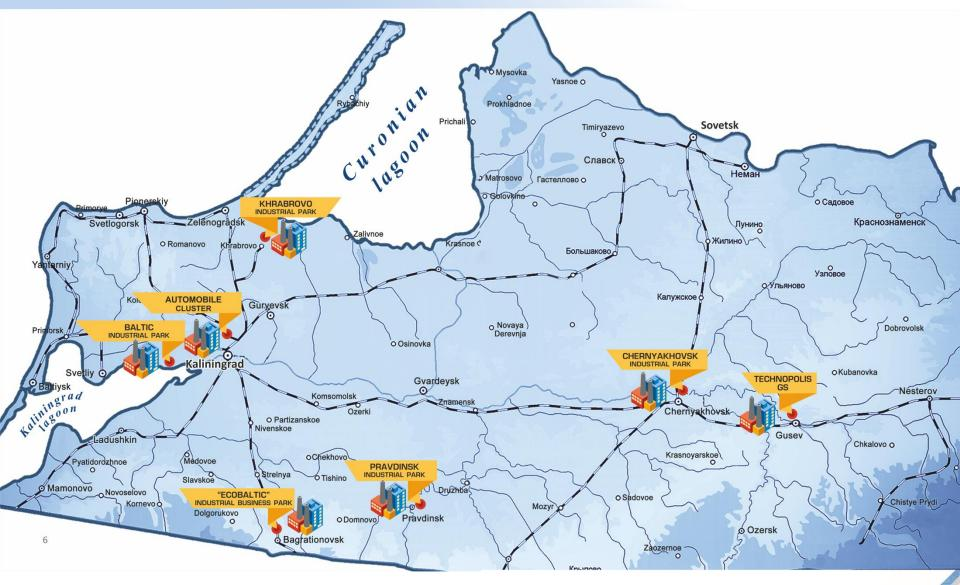


INDUSTRIAL REPORTS

Approximately 500 large and small vessels were built at "Yantar" factory and more then 450 NAVI ships and vessels were repaired.

Currently, there is an increase of order volume in Kaliningrad's ship construction, the industry shows a positive trend.

INVESTMENT SITES



Investment sites added to the list of prospective industrial zones in the territory of Kaliningrad region, approved by Kaliningrad Region Government Decision No. 65 of September 8, 2011 «On the Concept of industrial development of the Kaliningrad Region for the period until 2015».

ECOBALTIC Business Park (Brownfield)



TOTAL AREA: 29 ha

CUSTOMS TERMINAL: 200 m

DISTANCE TO KALININGRAD CITY: 37 km

HIGHWAY ACCESS

Specialization:

- Pharmacy production;
- Food production;
- Industrial factories with 50 m. sanitary protection zone.

INFRASTRUCTURE















CURRENT

RESIDENTS











KHRABROVO INDUSTRIAL PARK (Greenfield)



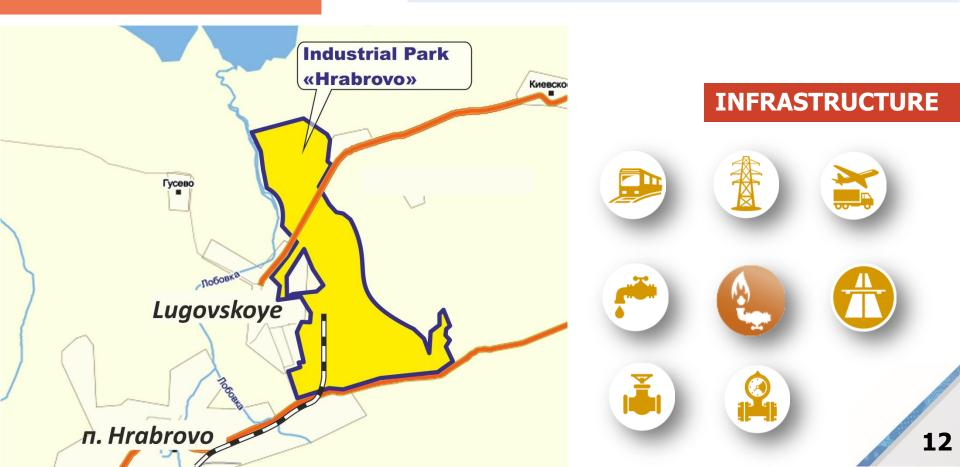
TOTAL AREA: 271,6 ha

DISTANCE TO KALININGRAD CITY: 20 km

DISTANCE TO THE AIRPORT: 3 km

Specialization:

- small and medium-sized mechanical engineering (including manufacturing of automotive and shipbuilding components in the special clusters);
- manufacturing of amber jewelry and wares;
- manufacturing of biopharmaceuticals and drugs;
- innovation and nanotechnology companies (some in cooperation with ROSNANO JSC).



CONTACTS

WE ARE READY TO COOPERATE!



KALININGRAD REGIONAL

Kaliningrad 236007, RUSSIA

+7 (4012) 599-001 www.gov39.ru



19 Serzhantskaya St. Kaliningrad 236041, RUSSIA

+7 (4012) 534-562 www.kgd-rdc.ru

e-mail: office@kgd-rdc.ru